

REPORT

3933 US ROUTE 11 CORTLAND, NEW YORK 13045

Order No. 3196092

Date: December 3, 2009

REPORT NO. 3196092CRT-001

TEST OF A FLASHLIGHT, MODEL: 9410

RENDERED TO

PELICAN PRODUCTS 23215 EARLY AVENUE TORRANCE, CA 90505

TEST:	Mechanical shock testing was requested by the client.		
AUTHORIZATION:	The tests were authorized by quote no. Q500157919		
SPECIFICATION:	NATIONAL FIRE PROTECTION ASSOCIATION, NFPA, 1901 Automotive Fire Apparatus.		
DESCRIPTION OF SAMPLE:	The client supplied one sample. The sample was received by Intertek on November 24 th , 2009 and tested as received. Sample designation number is N09V035.		
DATE OF TEST:	December 1 st , 2009.		

Sample	Specification	Result
N09V035 Configuration 1	NFPA, 1901	Pass
N09V035 Configuration 2	NFPA, 1901	Pass

This report is for the exclusive use of Intertek's Client and is provided pursuant to the agreement between Intertek and its Client. Intertek's responsibility and liability are limited to the terms and conditions of the agreement. Intertek assumes no liability to any party, other than to the Client in accordance with the agreement, for any loss, expense or damage occasioned by the use of this report. Only the Client is authorized to copy or distribute this report and then only in its entirety. Any use of the Intertek name or one of its marks for the sale or advertisement of the tested material, product or service must first be approved in writing by Intertek. The observations and test results in this report are relevant only to the sample tested. This report by itself does not imply that the material, product, or service is or has ever been under an Intertek certification program. Measurement uncertainty budgets have been determined for applicable test methods and are available upon request.



EQUIPMENT LIST

Equipment Used	Model Number	Control Number	Calibration Due Date
Vibration Controller	UDC	V254	09/18/2010
Signal Conditioner	CVA-4	V252	11/20/2010
Accelerometer	10B10T	V253	08/18/2010
Accelerometer	10B10T	V255	08/18/2010
Torque wrench	DM70NM	N580	04/15/2010

TEST, TEST METHOD, AND RESULTS OF TEST

MECHANICAL SHOCK TEST: NFPA, 1901 Automotive Fire Apparatus:

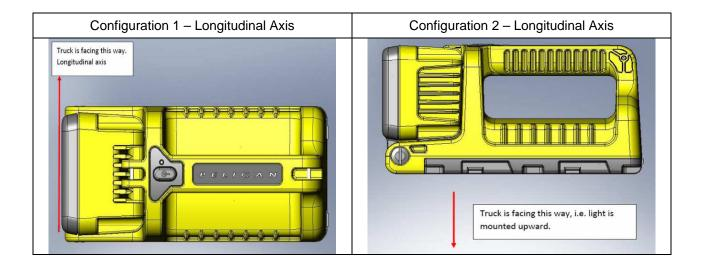
Test Procedure:

The test sample was mounted in design orientation. The test fixture was rigidly secured to a vibration exciter. The test sample was subjected to a 11ms Half sine shock pulse in the three mutually perpendicular axes for configuration 1 and configuration 2.

Axis	g-pk	Number of pulses	Width (ms)	Туре
Longitudinal	9g	3+, 3-	11ms	Half Sine
Horizontal	3g	3+, 3-	11ms	Half Sine
Vertical	3g	3+, 3-	11ms	Half Sine



TEST, TEST METHOD, AND RESULTS OF TEST, Cont'd:



Results:

The test sample showed no signs of visible damage throughout testing. Test sample remained attached to the vehicle mounting device throughout the testing. Test sample maintained physical and electrical integrity.


In Charge Of Tests

Peter Leshkiv Technician I Lighting Division

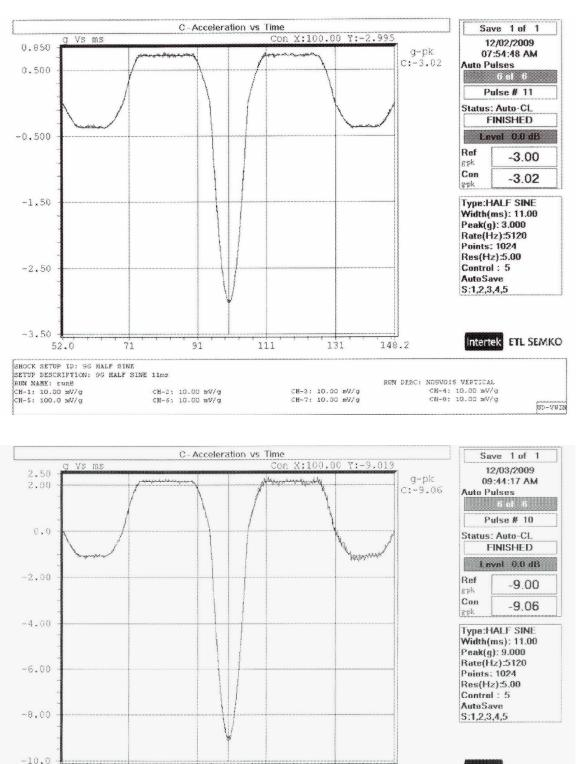
Attachment: Picture page. Mechanical shock plot page. Report Reviewed By:

Christopher W. Metcalf Project Engineer Lighting Division

TEST OF A FLASHLIGHT, MODEL: 9410 TESTED FOR PELICAN PRODUCTS.



TEST OF A FLASHLIGHT, MODEL: 9410 TESTED FOR PELICAN PRODUCTS.



ANCXA SAIDE 111 56 MALE SIME SETUP DESCHIFTION: 96 HALF SIME 11ms RUN NAME: run11 CH-1: 10.00 mV/g CH-2: 10.00 mV/g CH-3: 10.00 mV/g CH-5: 10.00 mV/g CH-4: 10.00 mV/g CH-5: 100.0 mV/g CH-6: 10.00 mV/g UD-VWIN

131

148.2

91

111

71

SHOCK SETUR ID: 96 HALF SINE

Intertels ETL SEMKO